# Comparative efficacy of pulmonary surfactant in respiratory distress syndrome in preterm infants: a Bayesian network meta-analysis

Caihong Qiu, Cui Ma, Nana Fan, Xiaoyu Zhang, Guofeng Zheng

Maternity and Child Health Care of Zaozhuang, China

Submitted: 4 April 2020; Accepted: 18 June 2020 Online publication: 11 July 2020

Arch Med Sci 2023; 19 (5): 1446–1453 DOI: https://doi.org/10.5114/aoms.2020.97065 Copyright © 2020 Termedia & Banach

#### Abstract

**Introduction:** The comparative efficacy of pulmonary surfactant in the treatment of respiratory distress syndrome in preterm infants remains unclear. We aimed to evaluate the effectiveness of different pulmonary surfactant in the treatment of respiratory distress syndrome in preterm infants and to provide an evidence-based reference for clinical use.

**Material and methods:** MEDLINE, Embase, The Cochrane Library, and Clinical Trials databases were electronically searched from inception to January 2019. Two reviewers independently screened literature and extracted data, and then R and RevMan 5.3 software packages were used to perform network meta-analysis.

**Results:** The relative risk of respiratory distress syndrome in preterm infants associated with six different pulmonary surfactant was analysed, including beractant (Survanta), surfactant A (Alveofact), calfactant (Infasurf), poractant (Curosurf), lucinactant (Surfaxin), and colfosceril (Exosurf). Patients with the following drugs appeared to have significantly reduced mortality of respiratory distress syndrome compare with beractant: surfactant A (OR = 0.53, 95% CI: 0.31–0.90), calfactant (OR = 0.91, 95% CI: 0.85–0.97), poractant (OR = 0.72, 95% CI: 0.67–0.77), lucinactant (OR = 0.80, 95% CI: 0.71–0.90), and colfosceril (OR = 0.93, 95% CI: 0.87–0.99). The SUCRA (surface under the cumulative ranking) values for each of the drugs were: beractant (8.9%), surfactant A (93.8%), calfactant (40.3%), poractant (65.4%), lucinactant (59.8%), and colfosceril (31.6%).

**Conclusions:** Compared with beractant, other pulmonary surfactants are more effective to reduce the mortality of respiratory distress syndrome in preterm infants. Surfactant A drugs appeared to have the best efficacy in reducing mortality of respiratory distress syndrome in preterm infants.

**Key words:** respiratory distress syndrome, pulmonary surfactant, randomised control trials, network meta-analysis.

#### Introduction

Neonatal respiratory distress syndrome (NRDS) refers to acute and progressive anoxic respiratory failure in neonates caused by various external and internal pathogenic factors [1]. NRDS is one of the most important causes of death in neonatal intensive care units (NICU) [2, 3]. Abnormality of endogenous pulmonary surfactant (PS) is an important cause of NRDS. Lack of PS or abnormal function in NRDS results in an imbalance of ventilation/blood flow, decreased pulmonary compliance, and

#### Corresponding author:

Guofeng Zheng PhD Maternity and Child Health Care of Zaozhuang China E-mail: zheng\_guofeng@ sina.com



Attribution-NonCommercial-ShareAlike 4.0 International (CC BY -NC -SA 4.0). License (http://creativecommons.org/licenses/by-nc-sa/4.0/).

Creative Commons licenses: This is an Open Access article distributed under the terms of the Creative Commons

severe hypoxaemia [4, 5]. Studies have found that PS replacement therapy can significantly improve the morbidity and mortality of NRDS, and PS has become the main treatment of NRDS [6].

At present, there are three kinds of PS preparations for clinical application at home and abroad: 1) Containing natural PS protein SP-B and SP-C, including surfactant A, calfactant extracted from bovine lung lavage, poractant extracted from whole lung, and beractant extracted from whole bovine lung. 2) Containing synthetic protein, including synthetic SP-B peptide and DPPC phospholipid components, called lucinactant, also known as KL-4. 3) Colfosceril, which contains no protein and is widely used, consisting of phospholipids, hexadecanol, and tetrabutanol [7, 8].

Due to the lack of large sample randomised controlled studies; NRDS has not yet had an ideal NRDS treatment plan. Multiple randomised controlled trials (RCTs) were conducted to study exogenous PS in the treatment of NRDS, but its quality and efficacy were not systematically evaluated. We conducted a network meta-analysis to determine efficacy of PS in NRDS treatment, and to provide an evidenced-base reference for clinical use.

# Material and methods

# Search strategy

MEDLINE, Embase, The Cochrane Library, and Clinical Trials databases were electronically searched to collect RCT of antihypertensive drugs and hyperkalaemia events in patients with diabetic nephropathy from inception to January 2019. In addition, the reference to the published research was traced back to supplement the relevant literature. Two reviewers independently screened literature, extracted data, and assessed the risk bias of the included studies. The search was performed by means of a combination of subject words and free words, and appropriate adjustments were made according to different databases. The search terms included: Neonatal respiratory distress syndrome, NRDS, Infantile respiratory distress syndrome, Respiratory distress syndrome in infant, Pulmonary surfactant-associated protein A, Pulmonary surfactant-associated protein B, Pulmonary surfactant-associated protein C, Pulmonary surfactant-associated protein D, Pulmonary surfactant-associated proteins, Survanta, Alveofact, Infasurf, Curosurf, Surfaxin, Exosurf, Randomized controlled trials. RCT.

## Inclusion and exclusion criteria

We only include randomised controlled trials, regardless of whether or not to refer to the allocation of hidden or blinded methods, the publication time and the study area were not limited. Our study patients included preterm infants with respiratory distress syndrome, and treatment with a stable, recommended dose of pulmonary surfactants was required before entry into the enrichment period. The control group was given conventional treatment, and the experimental group was given conventional treatment and pulmonary surfactants. In addition to interventions, other routine medical treatments were consistent between the two groups. The primary outcome of the analysis was the mortality rate of infants with NRDS. We excluded documents with incomplete data, in which the research design was defective or the statistical method was not correct. semi-randomised controlled trials. non-randomised controlled trials. observational studies, expert reviews, letters, and repeated publication studies.

# Data extraction

Two researchers independently screened the literature. extracted the data. and cross-checked. If there was any disagreement, a third party was consulted to assist in the judgment. When reading the literature, the questions and abstracts were read first. After excluding the clearly unrelated documents, the full text was read to determine the final inclusion. The data extraction content includes: 1) Basic information for inclusion in the study, including first author and publication time. 2) The basic characteristics of the subjects, including the number of samples in each group, the average age of the patient, and the disease. 3) Intervention-specific details. 3) Key elements of bias risk assessment. 4) Outcome indicators and outcome measurement data of interest. Lack of information led to contacting the author to supplement the data as much as possible.

## Risk of bias assessment

Two investigators evaluated the bias risk of inclusion in the study in accordance with the Corchrane Handbook for RCT bias risk assessment tools.

## Statistical analysis

This study used a Bayesian grade model to perform a mesh meta-analysis of outcome measures using R software. The count data used the odds ratio (OR), and the interval estimate used 95% CI as the effect size indicator. P < 0.05 was set a statistically significant standard. If the *p*-value of Cochran's Q test statistic was less than 0.05 or the  $I^2$  statistic is larger than 50%, then there was significant heterogeneity among included studies for each pairwise comparison. As a result, the fixed-effect model may not be appropriate for synthesising direct evidence, and the random-ef-

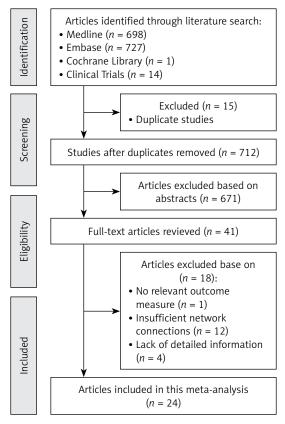


Figure 1. Flow diagram of the study selection process

fects model should be used instead [9]. After comparing the various interventions, the ranking probability table was used to rank the pros and cons of the intervention (the value indicates the probability of the intervention at the n<sup>th</sup> position). R packages (coda, lattice, gemtc, rjags, igraph) were used to map the mesh of each intervention, presenting a direct and indirect comparison between interventions. A funnel chart was drawn to make a qualitative judgment on publication bias.

## Results

#### Literature search results

Figure 1 shows the results of the literature search. The published studies for pulmonary surfactant in the treatment of respiratory distress syndrome in preterm infants (up to January 2019) were retrieved from Medline (698), EMbase (727), the Cochrane Library (1), and Clinical Trials (14). By excluding duplicate (15) and unrelated literature records (671) and further reading the full text, we excluded studies with no relevant outcome measure, insufficient network connections, and lack of detailed information. Finally, 24 studies were used for the final data synthesis. Figure 2 shows the results of the risk of bias of 24 studies included in this meta-analysis [5, 10–32]. The characteristics of the included studies are shown in Table I.

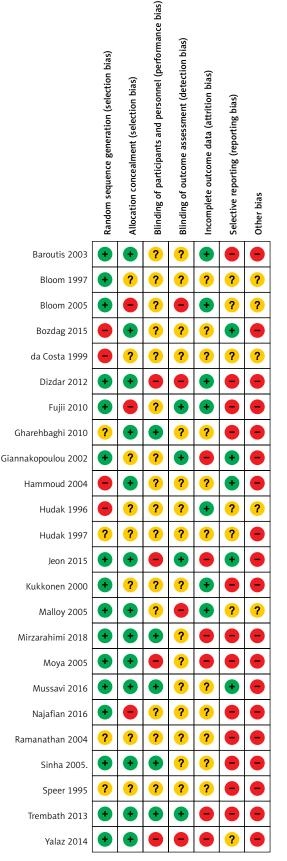


Figure 2. Risk of bias of the included RCTs (Review authors' judgments about each risk of bias item for each included study. +, low risk; -, high risk; ?, unclear risk)

Author	Year	Study					Treatments					Outcome
		location	Treatments 1	Age [weeks]	Cases/n	Treatments 2	Age [weeks]	Cases/n	Treatments 3	Age [weeks]	Cases/n	
Baroutis <i>et al</i> .	2003	Greece	Survanta	29.2 ±1.0	6/26	Alveofact	29.0 ±1.2	7/27	Curosurf	28.7 ±0.5	5/27	Mortality
Bloom <i>et al.</i>	1997	USA	Survanta	29.2 ±2.8	13/305	Infasurf	29.2 ±2.8	13/303				Mortality
Bloom <i>et al.</i>	2005	USA	Survanta	28.4 ±2.8	56/673	Infasurf	28.4 ±2.7	62/688				Mortality
da Costa <i>et a</i> l.	1999	Sultanate of Oman	Survanta	26.0-36.0	7/46	Exosurf	26.0-34.0	8/43				Mortality
Dizdar <i>et al</i> .	2012	Turkey	Survanta	23.0-36.0	13/65	Curosurf	25.0-36.0	6/61				Mortality
Fujii <i>et al</i> .	2010	USA	Survanta	26.7 ±1.7	5/27	Curosurf	27.1 ±1.6	2/25				Mortality
Gharehbaghi <i>et al</i> .	2010	Iran	Survanta	29.5 ±2.7	15/71	Curosurf	29.4 ±2.9	21/79				Mortality
Giannakopoulou <i>et al</i> .	2002	Greece	Alveofact	30.2 ±0.4	12/50	Exosurf	30.5 ±0.4	16/42				Mortality
Hudak <i>et al</i> .	1996	USA	Infasurf	30.5 ±3.4	33/525	Exosurf	31.0 ±3.5	34/508				Mortality
Hudak <i>et al</i> .	1997	USA	Infasurf	26.5 ±1.6	50/423	Exosurf	26.5 ±1.5	66/423				Mortality
Kukkonen <i>et al</i> .	2000	Finland	Curosurf	27.4-32.7	23/113	Exosurf	27.3-32.3	15/115				Mortality
Malloy <i>et al</i> .	2005	USA	Survanta	29.3 ±2.9	3/29	Curosurf	29.6 ±2.6	0/29				Mortality
Moya <i>et al</i> .	2005	USA	Survanta	28.1 ±2.1	61/258	Surfaxin	28.2 ±1.9	100/527	Exosurf	28.2 ±2.0	108/509	Mortality
Ramanathan <i>et al</i> .	2004	USA	Survanta	28.7 ±2.0	8/98	Curosurf	28.8 ±2.0	3/99				Mortality
Sinha <i>et al</i> .	2005	USA	Curosurf	27.1 ±1.4	3/43	Surfaxin	27.0 ±1.2	1/40				Mortality
Speer <i>et a</i> l.	1995	Germany	Survanta	28.8 ±2.2	5/40	Curosurf	28.9 ±2.3	1/33				Mortality
Trembath <i>et al</i> .	2013	USA	Survanta	27.0-33.0	2052/20383	Infasurf	27.0-33.0	1438/15748	Curosurf	27.0-33.0	1086/15151	Mortality
Mirzarahimi <i>et al</i> .	2018	lran	Survanta	27.5 ±1.6	10/75	Curosurf	27.6 ±1.5	6/75				Mortality
Bozdag <i>et a</i> l.	2015	Turkey	Survanta	26.6 ±6.6	14/21	Curosurf	26.4 ±5.2	15/21				Mortality
Hammoud <i>et al</i> .	2004	Kuwait	Survanta	29.2 ±2.3	9/15	Alveofact	28.5 ±4.4	6/54				Mortality
Jeon <i>et al</i> .	2015	Korea	Survanta	28.0 ±2.0	16/146	Infasurf	28.0 ±2.0	4/96	Curosurf	28.0 ±2.0	10/90	Mortality
Mussavi <i>et al</i> .	2016	lran	Survanta	31.6 ±3.8	2/49	Alveofact	31.5 ±3.8	1/54	Curosurf	31.7 ±3.8	1/62	Mortality
Yalaz <i>et al</i> .	2004	Turkey	Survanta	30.0 ±2.6	3/25	Alveofact	29.3 ±2.9	3/25				Mortality
J		-										

Caihong Qiu, Cui Ma, Nana Fan, Xiaoyu Zhang, Guofeng Zheng

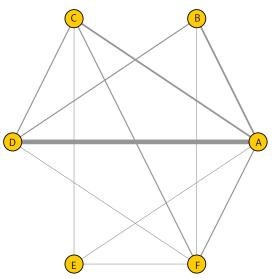
The pattern of evidence within the network is displayed in Figure 3.

## Results of pairwise meta-analysis

The results of pairwise meta-analysis show that patients with the following drugs appeared to have significantly reduced mortality of respiratory distress syndrome compared with beractant: surfactant A (OR = 0.53, 95% CI: 0.31–0.90), calfactant (OR = 0.91, 95% CI: 0.85–0.97), poractant (OR = 0.72, 95% CI: 0.67–0.77), lucinactant (OR = 0.80, 95% CI: 0.71–0.90), and colfosceril (OR = 0.93, 95% CI: 0.87–0.99) (Table II). Moreover, there was no significant heterogeneity among studies for the above significant results (*P*-heterogeneity > 0.05 and  $l^2 < 50\%$ ) (Table II).

## Network meta-analysis

Table III shows the results produced by network meta-analysis. Patients with the following drugs appeared to have significantly reduced mortality of respiratory distress syndrome compare with beractant: surfactant A (OR = 0.45, 95% CI: 0.23–0.87), calfactant (OR = 0.86, 95% CI: 0.77–0.96), poractant (OR = 0.71, 95% CI: 0.51–0.95), lucinac-



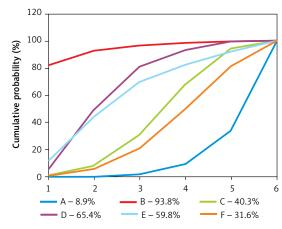
**Figure 3.** Network of randomised controlled trials comparing different pulmonary surfactant for respiratory distress syndrome in the treatment of preterm infants. The thickness of the connecting lines represents the number of trials between each comparator, and the size of each node corresponds to the number of subjects who received the same pharmacological agent (sample size). (A: Survanta; B: Alveofact; C: Infasurf; D: Curosurf; E: Surfaxin; F: Exosurf)

Table II. Summary odds ratios of pulmonary surfactant and heterogeneity for each direct comparison

Comparison	OR (95% CI)	P-heterogeneity	<i>I</i> <sup>2</sup>	τ²
Alveofact vs. Survanta	0.53 (0.31, 0.90)	0.045	46.1%	0.020
Infasurf vs. Survanta	0.91 (0.85, 0.97)	0.304	17.5%	0.003
Curosurf vs. Survanta	0.72 (0.67, 0.77)	0.294	15.3%	< 0.001
Surfaxin vs. Survanta	0.80 (0.71, 0.90)	-	-	< 0.001
Exosurf vs. Survanta	0.93 (0.87, 0.99)	0.530	0.0%	0.005
Curosurf vs. Alveofact	0.74 (0.28, 1.91)	0.894	0.0%	0.528
Surfaxin vs. Alveofact	1.58 (0.84, 2.29)	-	-	0.751
Curosurf vs. Infasurf	2.66 (0.98, 3.75)	_	-	0.623
Surfaxin vs. Infasurf	0.36 (0.18, 0.55)	-	-	< 0.001
Exosurf vs. Infasurf	1.22 (0.93, 1.61)	0.464	0.0%	0.157
Exosurf vs. Curosurf	0.64 (0.45, 0.84)	-	-	0.023
Surfaxin vs. Exosurf	1.12 (0.87, 1.68)	-	-	0.573

Table III. Network meta-analysis comparison

	Survanta	Alveofact	Infasurf	Curosurf	Surfaxin	Exosurf
Survanta	1	2.20 (1.10, 4.30)	1.20 (1.05, 1.30)	1.40 (1.10, 2.10)	1.30 (1.08, 1.52)	1.15 (1.02, 1.30)
Alveofact	0.45 (0.23, 0.87)	1	0.53 (0.26, 1.10)	0.63 (0.32, 1.30)	0.60 (0.27, 1.60)	0.51 (0.26, 1.10)
Infasurf	0.86 (0.77, 0.96)	1.90 (0.90, 3.60)	1	1.20 (0.79, 1.70)	1.20 (0.62, 2.40)	0.96 (0.64, 1.40)
Curosurf	0.71 (0.51, 0.95)	1.60 (0.77, 3.10)	0.83 (0.60, 1.30)	1	0.97 (0.53, 2.10)	0.81 (0.54, 1.30)
Surfaxin	0.79 (0.66, 0.93)	1.60 (0.65, 3.60)	0.87 (0.45, 1.60)	1.90 (0.50, 1.90)	1	0.83 (0.43, 1.50)
Exosurf	0.87 (0.76, 0.98)	1.90 (0.96, 3.70)	1.10 (0.71, 1.50)	1.30 (0.79, 1.90)	1.20 (0.67, 2.40)	1



**Figure 4.** Surface under the cumulative ranking curve (SUCRA), expressed as percentages, ranking the therapeutic effects and safety of treatments for respiratory distress syndrome in preterm infants. For efficacy and safety assessment, the pharmacological agent with the highest SUCRA value would be the most efficacious and safe treatment (A: Survanta; B: Alveofact; C: Infasurf; D: Curosurf; E: Surfaxin; F: Exosurf)

tant (OR = 0.79, 95% CI: 0.66–0.93), and colfosceril (OR = 0.87, 95% CI: 0.76–0.98).

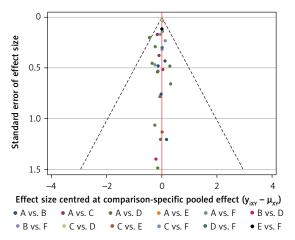
The corresponding results of SUCRA values are presented in Figure 4. The corresponding rankings based on SUCRA values are listed as: beractant (8.9%), surfactant A (93.8%), calfactant (40.3%), poractant (65.4%), lucinactant (59.8%), and colfosceril (31.6%). Surfactant A drugs appeared to have the best efficacy in reducing mortality of respiratory distress syndrome in preterm infants.

#### **Publication bias**

Figure 5 shows the results of publication bias. The red line suggests the null hypothesis that the study-specific effect sizes do not differ from the respective comparison-specific pooled effect estimates. No significant publication bias was observed.

## Discussion

Progressive dyspnoea, increased heart rate, irritability, skin cyanosis, inspiratory depression, respiratory failure, and respiratory palsy are the main clinical manifestations of neonatal respiratory distress syndrome, and severe symptoms of organ failure occur in severe cases. If untreated, severe NRDS may lead to impaired pulmonary function and a ventilation/perfusion mismatch resulting in systemic hypoxaemia. The disease is more common in preterm infants [33]. The incidence of this disease is higher in neonates with gestational age less than 32 to 33 weeks. Due to the lack of pulmonary fluid transport disorder



**Figure 5.** Comparison-adjusted funnel plot for the network meta-analysis. The red line suggests the null hypothesis that the study-specific effect sizes do not differ from the respective comparison-specific pooled effect estimates. Different colours represent different comparisons (A: Survanta; B: Alveofact; C: Infasurf; D: Curosurf; E: Surfaxin; F: Exosurf)

and progressive atelectasis are the basic characteristics of the disease [34].

Pulmonary surfactant is a mixture of specific proteins and phospholipid, which is widely distributed on the alveolar surface, and its main function is to effectively reduce the surface tension of the lung [35]. A number of randomised controlled trials have shown that exogenous PS replacement therapy can reduce the severity of respiratory failure and the incidence and mortality of NRDS [36, 37]. In 1990, the Food and Drug Administration (FDA) formally approved the use of PS for routine replacement therapy in children with NRDS. Exogenous PS replacement therapy has gradually become the standard therapy for premature infants with NRDS. Exogenous PS endotracheal intubation into the alveoli is the main method of treatment of NRDS. Early, adequate application can obtain obvious clinical results, shorten the course of disease, reduce the incidence of complications, reduce mortality, and improve the prognosis [38]. We performed a network meta-analysis based on RCT of NRDS treated with PS in order to further clarify the role of different exogenous PS.

By analysing the value of pulmonary surfactant therapy in NRDS, our study shows that pulmonary surfactants are more effective in reducing the mortality of respiratory distress syndrome in preterm infants compared with Survanta. Alveofact drugs appeared to be the most efficacious in reducing mortality of NRDS. The mechanism of exogenous PS in the treatment of NRDS, on the one hand, obviously reduces the alveolar surface tension of NRDS, increases alveolar compliance, increases

lung volume and functional residual volume, and improves the ventilation function of the lung. On the other hand, pulmonary oedema, exosmosis of plasma content, formation of hyaline membrane of the lung, progressive dysphoea, and respiratory failure occurred in children with increased pulmonary vascular permeability [39, 40]. Therefore, exogenous PS in the treatment of NRDS achieved good results, reducing complications and reducing mortality. Surfactant A is extracted from bovine lung lavage. Bovine lung lavage fluid is a common pulmonary surfactant derived from bovine lung tissue [41]. It can significantly reduce alveolar surfactant and increase lung compliance and oxygenation function. This product has a significant reduction in alveolar surfactant. which can increase lung compliance and oxygenation; however, it has a higher rate of pneumothorax. At the same time, the product has an obvious promotion effect on the secretion and synthesis of pulmonary surfactant, and it can effectively reduce the occurrence of alveolar collapse. In addition, bovine lung lavage fluid plays a significant role in reducing inflammatory response and in the treatment of various types of diseases such as bronchopulmonary dysplasia pneumonia pulmonary haemorrhage. It can be seen that this product has significant clinical value in the treatment of NRDS [42, 43].

A meta-analysis is a descriptive quadratic analvsis, which has some defects. First, the sample size and basic treatment were different, and there was some heterogeneity among the indexes of observation and analysis and the adverse events. Second, although all included in the study were randomised and controlled, there were fewer double-blind and placebo-controlled trials, so the quality of study inclusion was low. Third, the results of analysis can be used as a reference for clinical application because all the observed indexes are mortality rate, which does not involve medium- and long-term curative effect. Fourth, most of these studies were not detailed in legal reports, such as the absence of a random allocation method, the implementation of the allocation concealment, or the implementation of the blind law, which leads to the existence of varying degrees of bias and risk.

In conclusion, our findings underscore the notion that, compared with beractant, other pulmonary surfactants are more effective in reducing mortality in NRDS. Surfactant A showed the be best efficacy in reducing the mortality of NRDS. However, due to the low quality of the inclusion study, this conclusion needs a large sample, which is further confirmed by the high-quality research.

## **Conflict of interest**

The authors declare no conflict of interest.

#### References

- 1. Bosma KJ, Taneja R, Lewis JF. Pharmacotherapy for prevention and treatment of acute respiratory distress syndrome: current and experimental approaches. Drugs 2010; 70: 1255-82.
- 2. Ramanathan R, Bhatia JJ, Sekar K, Ernst FR. Mortality in preterm infants with respiratory distress syndrome treated with poractant alfa, calfactant or beractant: a retrospective study. J Perinatol 2013; 33: 119-25.
- 3. Kamath BD, Macguire ER, McClure EM, Goldenberg RL, Jobe AH. Neonatal mortality from respiratory distress syndrome: lessons for low-resource countries. Pediatrics 2011; 127: 1139-46.
- Ma CC, Ma S. The role of surfactant in respiratory distress syndrome. Open Respir Med J 2012; 6: 44-53.
- 5. Dizdar EA, Sari FN, Aydemir C, et al. A randomized, controlled trial of poractant alfa versus beractant in the treatment of preterm infants with respiratory distress syndrome. Am J Perinatol 2012; 29: 95-100.
- 6. Cuevas Guaman M, Sbrana E, Shope C, et al. Administration of antenatal glucocorticoids and postnatal surfactant ameliorates respiratory distress syndrome-associated neonatal lethality in Erk3(-/-) mouse pups. Pediatr Res 2014; 76: 24-32.
- Ramanathan R. Choosing a right surfactant for respiratory distress syndrome treatment. Neonatology 2009; 95: 1-5.
- 8. Gizzi C, Papoff P, Barbara CS, Cangiano G, Midulla F, Moretti C. Old and new uses of surfactant. J Matern Fetal Neonatal Med 2010; 23 Suppl 3: 41-4.
- 9. Higgins JP, Thompson SG, Deeks JJ, Altman DG. Measuring inconsistency in meta-analyses. BMJ 2003; 327: 557-60.
- 10. Baroutis G, Kaleyias J, Liarou T, Papathoma E, Hatzistamatiou Z, Costalos C. Comparison of three treatment regimens of natural surfactant preparations in neonatal respiratory distress syndrome. Eur J Pediatr 2003; 162: 476-80.
- 11. Bloom BT, Kattwinkel J, Hall RT, et al. Comparison of Infasurf (calf lung surfactant extract) to Survanta (Beractant) in the treatment and prevention of respiratory distress syndrome. Pediatrics 1997; 100: 31-8.
- 12. Bloom BT, Clark RH. Comparison of Infasurf (calfactant) and Survanta (beractant) in the prevention and treatment of respiratory distress syndrome. Pediatrics 2005; 116: 392-9.
- 13. Bozdag S, Dilli D, Gokmen T, Dilmen U. Comparison of two natural surfactants for pulmonary hemorrhage in very low-birth-weight infants: a randomized controlled trial. Am J Perinatol 2015; 32: 211-8.
- 14. da Costa DE, Pai MG, Al Khusaiby SM. Comparative trial of artificial and natural surfactants in the treatment of respiratory distress syndrome of prematurity: experiences in a developing country. Pediatr Pulmonol 1999; 27: 312-7.
- 15. Fujii AM, Patel SM, Allen R, Doros G, Guo CY, Testa S. Poractant alfa and beractant treatment of very premature infants with respiratory distress syndrome. J Perinatol 2010; 30: 665-70.
- 16. Gharehbaghi MM, Sakha SH, Ghojazadeh M, Firoozi F. Complications among premature neonates treated with beractant and poractant alfa. Indian J Pediatr 2010; 77: 751-4.
- 17. Giannakopoulou C, Hatzidaki E, Korakaki E, Christodoulaki M, Margari KM, Mamoulakis D. Comparative randomized study: administration of natural and synthetic surfactant to premature newborns with respiratory distress syndrome. Pediatr Int 2002; 44: 117-21.

- Hammoud M, Al-Kazmi N, Alshemmiri M, et al. Randomized clinical trial comparing two natural surfactant preparations to treat respiratory distress syndrome. J Matern Fetal Neonatal Med 2004; 15: 167-75.
- 19. Hudak ML, Farrell EE, Rosenberg AA, et al. A multicenter randomized, masked comparison trial of natural versus synthetic surfactant for the treatment of respiratory distress syndrome. J Pediatr 1996; 128: 396-406.
- Hudak ML, Martin DJ, Egan EA, et al. A multicenter randomized masked comparison trial of synthetic surfactant versus calf lung surfactant extract in the prevention of neonatal respiratory distress syndrome. Pediatrics 1997; 100: 39-50.
- Jeon GW, Oh M, Sin JB. Efficacy of surfactant-TA, calfactant and poractant alfa for preterm infants with respiratory distress syndrome: a retrospective study. Yonsei Med J 2015; 56: 433-9.
- 22. Kukkonen AK, Virtanen M, Jarvenpaa AL, Pokela ML, Ikonen S, Fellman V. Randomized trial comparing natural and synthetic surfactant: increased infection rate after natural surfactant? Acta Paediatr 2000; 89: 556-61.
- 23. Malloy CA, Nicoski P, Muraskas JK. A randomized trial comparing beractant and poractant treatment in neonatal respiratory distress syndrome. Acta Paediatr 2005; 94: 779-84.
- 24. Najafian B, Karimi-Sari H, Khosravi MH, Nikjoo N, Amin S, Shohrati M. Comparison of efficacy and safety of two available natural surfactants in Iran, Curosurf and Survanta in treatment of neonatal respiratory distress syndrome: a randomized clinical trial. Contemp Clin Trials Commun 2016; 3: 55-9.
- Mirzarahimi M, Barak M. Comparison efficacy of Curosurf and Survanta in preterm infants with respiratory distress syndrome. Pak J Pharm Sci 2018; 31: 469-72.
- 26. Moya FR, Gadzinowski J, Bancalari E, et al. A multicenter, randomized, masked, comparison trial of lucinactant, colfosceril palmitate, and beractant for the prevention of respiratory distress syndrome among very preterm infants. Pediatrics 2005; 115: 1018-29.
- 27. Mussavi M, Mirnia K, Asadollahi K. Comparison of the efficacy of three natural surfactants (Curosurf, Survanta, and Alveofact) in the Treatment of respiratory distress syndrome among neonates: a randomized controlled trial. Iran J Pediatr 2016; 26: e5743.
- 28. Ramanathan R, Rasmussen MR, Gerstmann DR, Finer N, Sekar K. A randomized, multicenter masked comparison trial of poractant alfa (Curosurf) versus beractant (Survanta) in the treatment of respiratory distress syndrome in preterm infants. Am J Perinatol 2004; 21: 109-19.
- 29. Sinha SK, Lacaze-Masmonteil T, Valls Soler A, et al. A multicenter, randomized, controlled trial of lucinactant versus poractant alfa among very premature infants at high risk for respiratory distress syndrome. Pediatrics 2005; 115: 1030-8.
- 30. Speer CP, Gefeller O, Groneck P, et al. Randomised clinical trial of two treatment regimens of natural surfactant preparations in neonatal respiratory distress syndrome. Arch Dis Child Fetal Neonatal 1995; 72: F8-13.
- 31. Trembath A, Hornik CP, Clark R, Smith PB, Daniels J, Laughon M. Comparative effectiveness of surfactant preparations in premature infants. J Pediatr 2013; 163: 955-60.e1.
- 32. Yalaz M, Arslanoglu S, Akisu M, Atik T, Ergun O, Kultursay N. A comparison of efficacy between two natural exogenous surfactant preparations in premature infants with respiratory distress syndrome. Klin Padiatr 2004; 216: 230-5.

- 33. Reuter S, Moser C, Baack M. Respiratory distress in the newborn. Pediatr Rev 2014; 35: 417-28; quiz 29.
- 34. Handoka NM, Azzam M, Gobarah A. Predictors of early synchronized non-invasive ventilation failure for infants < 32 weeks of gestational age with respiratory distress syndrome. Arch Med Sci 2019, 15: 680-7.
- 35. Akella A, Deshpande SB. Pulmonary surfactants and their role in pathophysiology of lung disorders. Indian J Exp Biol 2013; 51: 5-22.
- 36. Cluver C, Novikova N, Koopmans CM, West HM. Planned early delivery versus expectant management for hypertensive disorders from 34 weeks gestation to term. Cochrane Database Syst Rev 2017; 1: CD009273.
- Soll RF. Prophylactic natural surfactant extract for preventing morbidity and mortality in preterm infants. Cochrane Database Syst Rev 2000; 2: CD000511.
- Merritt TA, Hallman M, Spragg R, Heldt GP, Gilliard N. Exogenous surfactant treatments for neonatal respiratory distress syndrome and their potential role in the adult respiratory distress syndrome. Drugs 1989; 38: 591-611.
- 39. Malhotra A, Sasi A, Miller SL, Jenkin G, Polglase GR. The efficacy of surfactant replacement therapy in the growth-restricted preterm infant: what is the evidence? Front Pediatr 2014; 2: 118.
- 40. Lopez E, Gascoin G, Flamant C, Merhi M, Tourneux P, Baud O. Exogenous surfactant therapy in 2013: what is next? Who, when and how should we treat newborn infants in the future? BMC Pediatr 2013; 13: 165.
- 41. Rusu L, Lumma D, Radler JO. Charge and size dependence of liposome diffusion in semidilute biopolymer solutions. Macromol Biosci 2010; 10: 1465-72.
- 42. Raghavendran K, Willson D, Notter RH. Surfactant therapy for acute lung injury and acute respiratory distress syndrome. Crit Care Clin 2011; 27: 525-59.
- 43. Lalchev Z, Khristova E, Vasiliev K, Todorov R, Ekserova D. Pulmonary surfactants: in vivo structure and in vitro biophysical models for investigation and its perspectives. Akush Ginekol 2007; 46 Suppl 1: 20-9.